

# Study of vegetative propagation by cuttings of *Thymus satureioides*

## Mohammed Karimi, Abdelbasset Berrichi, Azzouz Boukroute

Laboratory of Biology of Plants and Microorganisms, Faculty of Sciences of Oujda, Morocco

Received 2 Feb 2014, Revised 26 Feb 2014, Accepted 3 Mar 2014 \*Corresponding Author. Mohammed KARIMI. E-mail: <u>karimi.ef@gmail.com</u>; Tel: (+212661914619)

#### Absract

This work led to the vegetative propagation of *Thymus satureioides*, aims to study the effect of the indole 3butyric acid (IBA) on rhizogenesis of two cuttings types (basal and summit). This plant species is widely used for its medicinal virtues. An experimental device was installed under glasshouse at the Experimental Station of the Faculty of Sciences of Oujda. The results show that untreated basal cuttings have a low average rate of rooting (11%). Moreover, the hormone treatment shows significant differences in the rooting rate (25%) for high concentrations of auxin (500 ppm). These types of cuttings are considered refractory to vegetative propagation. Besides, the hormone treatment significantly improved the rate of summit cuttings rooting (RR=48% for  $C_0$  and 91% for  $C_3$  (500 ppm)). In addition, the hormone has a significant effect on the qualitative aspects of summit cuttings rooting of *T. satureioides* 

Keywords: Thymus satureioides, cuttings, IBA, growth hormone

#### **1. Introduction**

Medicinal plants are still an important source of a material for the pharmaceutical industry compressing some 25% of prescribed drugs [2]. In morocco the flora includes over 4500 vascular flowering species of which more than 600 are used in traditional medicine. [5, 11]. Thyme (*Thymus satureioides*) is an aromatic and medicinal plant widely used in traditional medicine and culinary, it is also appreciated for its mellific and pastoral properties. Essential oils of this species are used on an industrial scale in the cosmetics and pharmacy [3, 4]. Also, it is an important source of naturel antibacterial agents as reported by Jasna I. et al., [13], his essential oil is an excellent antiseptic; it proved most effective to have unfertilized microbial cultures at large dilutions in comparison to several medicinal species [26].

In the Eastern region of Morocco, thyme cover very important area in the Ait Serghouchen forest at the eastern High Atlas and prosperous naturally with other species such as holm oak, junipers, rosemary and alfa [1, 14]. The propagation of this species, for reconstitution of degraded ecosystems and recovery of other areas concern so many researchers and developers in order to establish a sustainable management of this natural resource with promising potential.

#### 2. Material and methods

The objective of this test is to study the effect of two cuttings type (basal and summit) and auxin treatment on rooting of *Thymus satureioides*. The auxin is one of the factors for stimulating root product in cuttings [10]. The shoot has been collected from thyme tufts of Ait Serghouchen forest. The stems, which are used for cloning, have to be harvested during the dormant stage from the mother plant [25]. Prepared cuttings, having a length between 5 to 7 cm, were dipped at their bases, for 2 minutes in an indole 3-butyric acid solution (IBA 1%) at various concentrations:  $C_1$  (100 ppm),  $C_2$  (250 ppm),  $C_3$  (500 ppm) with  $C_0$  as untreated control. IBA is known to induce a high number of adventitious roots [10]. It proved as the most efficient treatment and it additionally induced earlier root formation [18]. The cuttings were then planted in a pot (2 x 0.7 m2) filled with a substrate composed of 1/3 peat, 2/3 sand with few quantity of perlite and irrigated in a regular manner. The experimental design adopted set in randomized blocks with 14 cuttings per treatment and 4 repetitions. The experiment was installed under glasshouse at the Experimental Station of Science Faculty J. Mater. Environ. Sci. 5 (4) (2014) 1320-1325 ISSN : 2028-2508 CODEN: JMESCN

during eight weeks, from the end of the second week of March to the second week of May 2013, the ambient temperatures recorded range from 21°C to 26°C, a suitable condition for rooting [17].

#### **3. Results and Discussion**

The results obtained after 8 weeks of experiment shows that the average rooting rate (RR) for the summit cuttings is 73%, it varies from 45% for untreated controls ( $C_0$ ) to 91% for cuttings treated with high concentration  $C_3$  (500 ppm), when basal cuttings rate varies from 11% to 25% for respectively untreated controls ( $C_0$ ) and ( $C_3$ ) concentration with an average rate of 18% (Figure 1). Nordine A. [21] report that micro-propagated *Thymus satureioides* plants had a 95% survival rate, and showed vigorous and uniform growth. The exogenous application of IBA generally improves rooting in thymus species [22, 12].

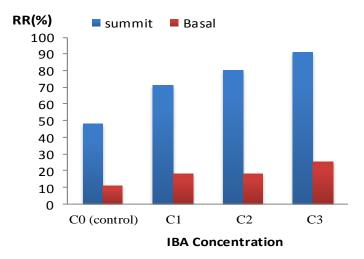


Figure 1: Average rooting rate (RR) for two cuttings types

The analysis of variance with two factors (type of cutting, IBA concentration) shows that the difference is highly significant between the two modality of the first factor (cuttings type)  $F_{obs}$  (926.27) >> F <sub>calculated</sub> (4, 26) at a significance level of 1.1 E -20 (Table 1). This result shows that the rooting ability of *T. satureioides* differ significantly between the two cuttings types. Therefore, the summit cuttings are most adapted to vegetative propagation (average RR = 73%), the basal woody cuttings are considered refractory to this type of multiplication (RR = 18 %). Indeed, gradients of rhizogenesis ability were often observed depending on plant location of the cuttings [17]. Moreover, the study of the second factor shows, that the hormone concentration has a significant effect on the cuttings rooting rate, Fobs (43.82) > F calculated (3,01). Similarly, there is a significant effect on rooting inherent at the interaction between hormone treatment and cuttings types (Table 1). In vitro rooting Nordine A. & al. [20] showed that all tested auxins can induce rooting in *Thymus hyemalis* with a percentage ranging from 81.25% to 100%. So a difference in rooting response is observed between thyme species in several studies. It could be related to multiple factors, such as the genotype, the endogenous cytokinin/auxin ratio, and the influence of shoot multiplication medium and the sensitivity of tissues to absorb or use the exogenous auxin, among others [15, 16].

| Source of variations | df | MS     | F      | Probability | critical value for F |
|----------------------|----|--------|--------|-------------|----------------------|
| Cuttings types       | 1  | 472,78 | 926,27 | 1,10E-20    | 4,26                 |
| IBA concentration    | 3  | 22,36  | 43,82  | 6,84E-10    | 3,01                 |
| Interaction          | 3  | 6,36   | 12,47  | 4,09E-05    | 3,01                 |
| Residual             | 24 | 0,51   |        |             |                      |
| Total                | 31 | 0,31   |        |             |                      |

**Table 1:** Results of the analysis of variance of two factors

Comparison means conducted by student test for hormone concentration of the summit cuttings, shows that at a significance level of 5%, rooting average rates for the three treatments ( $C_1$ ,  $C_2$ ,  $C_3$ ) are individually significantly different from the average untreated cuttings ( $C_0$  control). In addition, and at the same significance level (5%), the difference is significant between the cuttings rooting rate of  $C_3$  and other concentrations ( $C_1$ ,  $C_2$ ). However, between these two concentrations ( $C_1$ ,  $C_2$ ), the difference observed in the rooting rate is not significant (Table 2).

| IBA           | t (observe | ed value) | t                | p-value   |
|---------------|------------|-----------|------------------|-----------|
| Concentration | Summit     | Basal     | (critical value) | bilateral |
| $C_0C_1$      | -5,166     | -1,732    | 3,182            | < 0,0001  |
| $C_0C_2$      | -8,332     | -1,732    | 3,182            | < 0,0001  |
| $C_0C_3$      | -11,110    | -3,464    | 3,182            | < 0,0001  |
| $C_1C_2$      | -2,611     | 0,000     | 3,182            | < 0,0001  |
| $C_1C_3$      | 5,745      | -2,449    | 3,182            | < 0,0001  |
| $C_2C_3$      | -4,243     | -2,449    | 3,182            | < 0,0001  |

**Table 2:** t-Test for means comparison (CL = 95%)

Thus, the difference between the two concentrations  $C_{1 (100 \text{ ppm})}$  and  $C_{2 (250 \text{ ppm})}$  has no significant influence on cuttings rooting rate; however, at higher concentration of IBA  $C_{3(500 \text{ ppm})}$  the rooting rate was significantly improved. Similarly, basal cuttings and at significance level of 5% hormone treatment has a significant effect only for  $C_{3(500 \text{ ppm})}$  it means that the induction of rooting for basal cuttings lignified needs high concentrations of auxin. This result shows that mostly, high doses of auxin induced a better rooting. Thus, the scatterplot of the rooting rate depending on the concentration demonstrates clearly this conclusion (Figure 2). Indeed, in practice of the cuttings, meristems initiation is generally favored by a relatively high input of exogenous auxin concentration [17]. Moreover, the difference in rooting ability of treated cuttings can also be influenced by the age difference of mother plants from whom these cuttings were taken. Cuttings from young plants usually have a better ability to rooting than those from older plants [17].

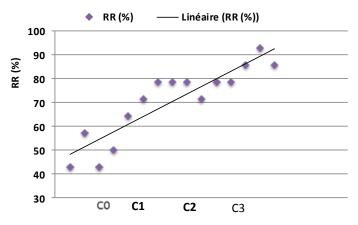
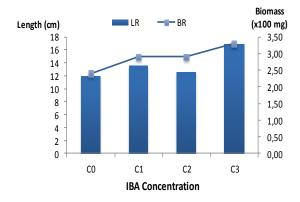


Figure 2: Scatterplot of rooting rate (RR) as a function of concentration

Morphometric study of the aerial part and summit cuttings root, done on a sample of three plants per treatment, shows that plants outcome from cuttings treated with IBA at  $C_3$  concentration are characterized by a more branched root with a larger average length (LR) (Figure 3). In fact, these plants have the highest yields compared to other concentrations, in terms of the number and height of shoots (HS) resulted in a greater aboveground biomass (BR) (Figure 4). IBA also produced stronger shoot growth and the development of an acrobasal type of the rooting system as reported by Mateja et al [18]. IBA has significant effect of the number and height of shoots [8].

The results of the one-way analysis of variance (LR) shows a significant difference between the lengths of the root system (LR) plants observed for four concentrations  $F_{obs}$  (5,219)> C <sub>calculated</sub> (2,90) at a significance level of 0,005. Therefore, the hormone has a significant effect on the development and the growth roots rate, expressed by the development of the aerial part observed with a significant difference between the heights shoots (HS) for the four concentrations,  $F_{obs}$  (11,80)> F <sub>calculated</sub> (2,90) at a significance level of 0,02 1O-3

(Table 3). Prosad et al [23] report that the application of IBA at 150 ppm resulted an early root initiation (7,8 days), high percentage of rooting (94,3) and more number of roots (13,4) per cuttings of thyme.



**Figure 3:** Average length and biomass of the root system of plants

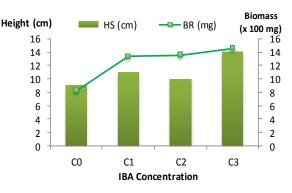


Figure 4: Evaluation of plant biomass after rooting

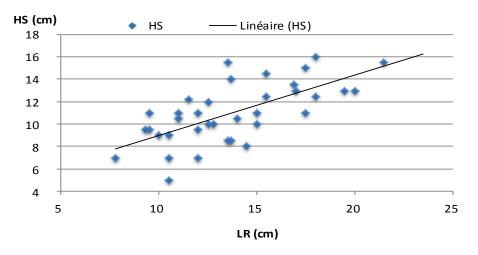


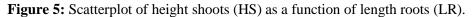
Photos 1: Shoots and Plant roots system of four IBA concentrations

**Table 3:** Results of variance analysis (root and aerial part growth)

| Source of variation        | df | CS     | CS <sub>R</sub> | Fobs  | F calculated | Probability |
|----------------------------|----|--------|-----------------|-------|--------------|-------------|
| System root length (LR)    | 3  | 43,523 | 8,339           | 5,219 | 2,901        | 0,005       |
| Average height Shoots (HS) | 3  | 44,06  | 3,73            | 11,80 | 2,901        | 0,00002     |

Thus, the scatterplot of the shoots height (HS) depending on the length of the root system shows a positive correlation between these two parameters. It means that the development of the root system induced faster growth of the aerial part (Figure 5). The findings from this study agree with Nicola et al. [19] who determined that the use of rooting products had a positive effect on root system development both in terms of root length.





### 4. Conclusion

The study on the vegetative propagation of *Thymus satureioides* shows that the rooting rate was significantly influenced by the cuttings types (summit, basal) and the hormone treatment (IBA). Basal cuttings have a low average rooting rate (18%), and hormone treatment does not significantly improve their ability to increase until the concentration  $C_3$  (500 ppm). So the inductions of rooting for basal cuttings lignified needs high concentrations of auxin, if not they are considered refractory to this type of multiplication. Moreover, the summit cuttings showed their ability to rooting (RR= 48% for  $C_0$ ), and was significantly improved by treatment with IBA hormone (RR= 91% for  $C_3$ ). The hormone has a significant effect on the quantitative and qualitative aspects of rooting cuttings of *T. satureioides*.

### Références

- 1. Anonyme, 2009 : Etude d'aménagement de la forêt d'Ait serghouchen, Province de Figuig, DREFLCD de l'Oriental, Oujda.
- 2. Balandrin MF., Klocke , Wurtele ES., Bollinger WH., Natural plant chemicals: sources of industrial and medicinal materials. *Science vol* 228 (1985) 1154.
- 3. Belakhdar J., Claiss R., Fleurentin J. and younos C., Repertory of standard herbal drugs in the Moroccan pharmacopoeia, *Journal of Ethno-pharmacology* 35 (1991) 123.
- 4. Belakhdar J., 1997: La pharmacopée traditionnelle, Médecine arabe ancienne et savoirs populaires.
- 5. Benabid A., 2000 : Flore et écosystèmes du Maroc : évaluation et préservation de la biodiversité, p.359
- 6. Dagnelie P. 1975 : Analyse statistique à plusieurs variables. Presses agronomiques de Gembloux. Pp 361.
- 7. Dagnelie P. 1981 : Théorie et méthodes statistiques. Presses agronomiques de Gembloux. pp 186.
- 8. Ebrahimi F., Effect of different hormonal concentrations and culture medium on eglantine (*Rosa foetida*) propagation in tissue culture medium. *Plant Ecophysiology* 2 (2011) 145.
- 9. Ephraim E., Jutta L.M., Indole-3-butyric acid in plants: occurrence, synthesis metabolism and transport. *Physiologia plantarum* (1993) 382.
- 10. Hartmann H.T., Kester D.E., Davies J.R., and Genève R.L., 1990: Plant propagation: Principles and practice. 6th ed. p 770.
- 11. Hmamouchi M. 1999: Les plantes médicinales et aromatiques marocaines. Ed. Fedela p. 390.
- 12. Iapichino G., Arnone C., Bertolini M., Amico Roxas U., Propagation of three thymus species by stem cuttings: Thymus capitatus L., Thymus serpyllum L., Thymus vulgaris L., *Acta Horticulturae* (2005) 723.

- 13. Jasna I., Dusan M., Irena Z., Mihailo R., In vitro control of multiplication of some food-associated bacteria by thyme, rosmary and sage isolats. *Food control*, 25 (2012) 110.
- 14. Karimi M., 2012 : Le thym satureioides dans la région de l'oriental du Maroc, Rapport interne Direction Régionale des Eaux et Forêts et de la Lutte contre la désertification de l'Oriental.
- 15. Klerk GJ., 2002: Rooting of microcuttings: theory and practice. In vitro cellular & Developmental Biology- Plant. Pp. 189-199.
- 16. Klerk GJ., Van der Krieken W. and Jong JC., The formation of adventitious roots: new concepts, new possibilities. *In vitro cellular & Developmental Biology-Plant* (1999) 189.
- 17. Margara J., 1979 : Bases de la multiplication végétative, les méristèmes et l'organogenèse, INRA de versailles. P 213.
- 18. Mateja S., Franci S., and Gregor O., Influence of IAA and IBA on root development and quality of prunus 'Gisel A5' leafy cuttings. *HortScience40* (2005) 2052
- 19. Nicola S., Fontana E., Hoeberenchts J., Saglietti, D., Rooting products and cuttings timing on sage (Salvia officinalis L.) propagation. *Acta horticulturae* 676 (2005) 135.
- 20. Nordine A., Bousta D., Elkanchoufi A., El Meskaoui A., An efficient and rapid in vitro propagation system of Thymus hyemalis lange, a wild medicinal and aromatic plant of mediterranean region. *International Journal of Pharma Bioscience and Technology* (2013) 118.
- 21. Nordine A., Tlemceni CR., Elmeskaoui A., Micro-propagation of Thymus satureioides Coss. An endangered medicinal plant of Morocco. *Journal of Agricultural Technology* 9 (2) (2013) 487.
- 22. Paradikovic N., Svjetlna Z., Monika T., Vinkovic T., Imra D., Milica M., Influence of rooting powder on propagation of sage (Salvia officinalis L.) and Rosmary (Rosmarinus officinalis L.) with green cuttings. *Poljopriverda* (2000) 10.
- 23. Prasad, B. L. S.; Chandregowda, M.; Vasundhara, M.; Farooqi, A. A.; Srinivasappa, K. N., Influence of growth regulators and methods of application on rooting of thyme (Thymus vulgaris L.) cuttings. Centennial conference on spices and aromatic plants, Calicut, Kerala, India, 20-23 September 2000, 202.
- 24. Ronald JC. & al, 2001 : Atlas de biologie végétale, organisation des plantes à fleurs. 9ème édition, Paris, p.145.
- 25. Sendor F., Estrada J., Vegetative propagation techniques. Perrenial crop support series (2007) 39.
- 26. Valenet J., 1990: Aromatherapy: treatment of disease by the essences of plants. 11th ed. p.468.
- 27. Vilain M., 1999 : Méthodes expérimentales en agronomie : pratique et analyse. 2ème ed. p.337.

(2014) http://www.jmaterenvironsci.com